

ALUMNI FEEDBACK ANALYSIS REPORT 2023 - 2024

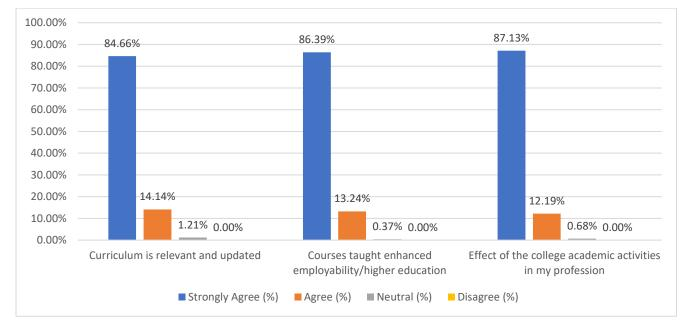
Total No. of respondents: 1600

Particulars	Strongly Agree (%)	Agree (%)	Neutral (%)	Disagree (%)
Curriculum is relevant and updated	84.66%	14.14%	1.21%	0
Courses taught enhanced employability/higher education	86.39%	13.24%	0.37%	0
Effect of the college academic activities in my profession	87.13%	12.19%	0.68%	0
Particulars	Excellent (%)	Very Good (%)	Good (%)	Need Improvement (%)
Quality of Add-on courses	87.91%	11.61%	0.47%	0
Quality standard of the curriculum	86.65%	12.66%	0.68%	0
Effectiveness of Curriculum Delivery	88.75%	10.83%	0.42%	0
Fulfillment of Programme Objectives	86.07%	13.29%	0.63%	0
Values and ethics imbibed from the college	89.02%	10.56%	0.42%	0
Rate your overall experience	90.54%	9.41%	0.05%	0

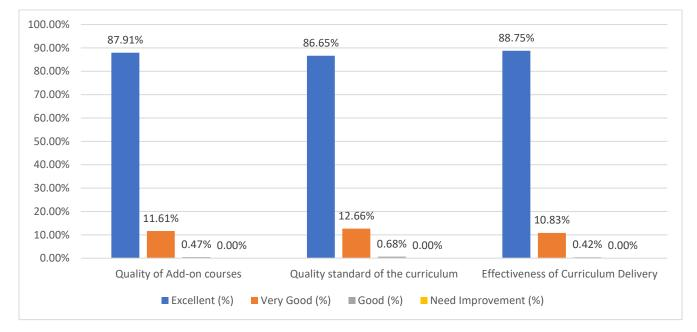


2023 - 2024

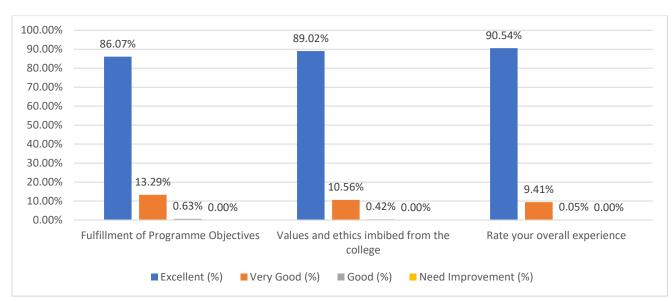
Total No. of respondents: 1600



The analysis was carried out on a four-point scale - Strongly Agree, Agree, Neutral and Disagree



The analysis was carried out on a four-point scale – Excellent, Very Good, Good and Need Improvement



The analysis was carried out on a four-point scale – Excellent, Very Good, Good and Need Improvement